# "I need a door that's weather proof!"

# Stylish. Secure. Solidor.



26

solidor.co.uk





# *What does your front door say about you..?*





## Contents

- 05. Choosing Solidor
- 06. The Contemporary Collection
- 14. Security
- 16. Colour Options
- 19. The Italia Collection
- 27. Italia Collection Accessories
- 28. The Traditional Collection
- 42. Solidor French Doors
- 44. Solidor Stable Doors
- 46. Side Panels
- 48. Furniture <u>& Accessories</u>
- 53. Glazing Options
- 54. Jo Downs Range
- 56. Art Deco Range
- 58. Decorative Glass
- 60. Traditional Range Glass Matrix
- 62. Italia Collection Glass Matrix

PLEASE NOTE THE IMAGES SHOWN WITHIN THIS BROCHURE ARE FOR ILLUSTRATION PURPOSES ONLY. PLEASE USE THIS BROCHURE A REFERENCE, SLIGHT CHANGES CAN OCCUR DUE CONTINUOUS IMPROVEMENT.

## Introduction

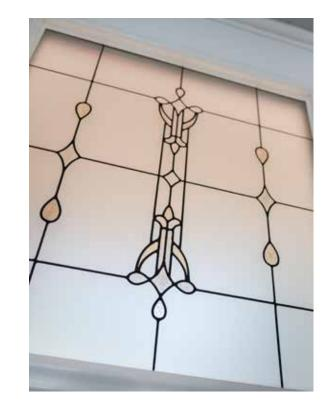
The Solidor Collection is an outstanding range of industry leading, solid timber core composite doors. Each Solidor exceeds building regulation requirements and combines traditional and contemporary styling with a full range of Secured by Design locking which provides a stunning, high quality and secure entrance to any home.

With a thickness of 48mm, a Solidor door is nearly 10% thicker than most alternatives. Each unique solid timber core is completely encapsulated within a highly durable plastic edge banding and two thermo plastic door skins. This means that your customer will never have to worry about painting or varnishing their Solidor.

These doors are exclusively available in the widest range of styles and frame colour options, [23 colours available, please see page 8] with the option of a mobility threshold, making it the perfect solution for easy wheel or push chair access. We offer a comprehensive range of matching coloured frames, that are available with either glass, composite side panel or quarter panel to compliment the look of any property.

Solidor composite doors are manufactured to the highest standards. We hold BSI Kite mark accreditation BSI ISO 9001 for quality management, BSI EN1279 for insulating glass units.

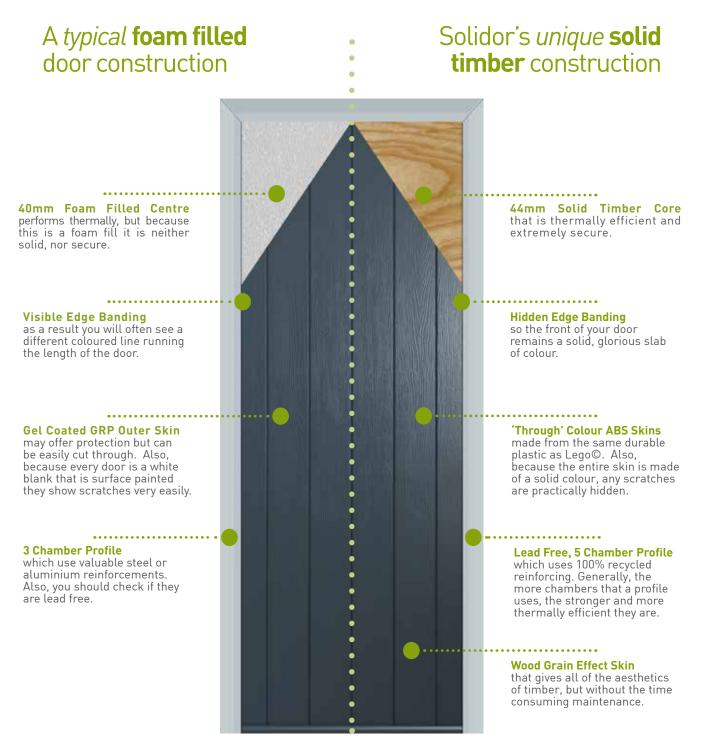
We are also PAS24:2016 certified, hold CE Marking and Secured by design licences, and are members of the prestigious GGF and Association of Composite Door Manufacturers.



# Choosing Solidor.

#### We understand that knowing your home and family are protected is a major factor when choosing a new door.

You can rest assured that with our door construction, coupled with our unique, reinforced door frame and Secured by Design locking systems, your home will be as safe as can be when you choose Solidor.



#### To see our security test video visit **www.solidor.co.uk/tv**







0808 163 6232





## THE Contemporary RANGE

Acer House

nEW for 2019

> The Contemporary Range from Solidor is a *new and exclusive* collection of ultra sleek composite doors. Unique designs, clean lines, and a metallic aesthetic add a feel of real luxury to your home.



#### **Colour Options**

Four different colour options with matching outer frames, all of which are exclusive to **Solidor.** \*Internal/external slab & frame colours are not interchangeable.



\*Colours are exclusive to the Contemporary range and therefore not available within the Traditional and Italia collections.





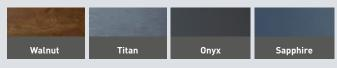
**Avalon** Walnut All Contemporary doors come with satin glass



Avalon Titan



**Avalon** Sapphire



solidor.co.uk

## Infinity

Understated, sleek and so very stylish



Serenity A minimalist style the provides the ulimate statement





**Serenity** Sapphire




Serenity Walnut





A modernistic take on a traditional door design

All Contemporary doors come with satin glass




**Olymus** Onyx






**Olympus** Sapphire Olympus Walnut



0808 163 6232

## Orion

Eye-catching, ultra chic and beautifully engineered



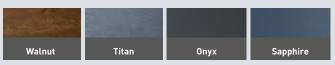
**Orion** Walnut All Contemporary doors come with satin glass



**Orion** Titan



**Orion** Sapphire



solidor.co.uk

### **Contemporary Accessories**

An exclusive range of stainless steel furniture that will look amazing on your choice of door. \*All Hardware is excluisive to the Contemporary range with the exeption of the ES3 and EK570 handles





#### 0808 163 6232



# Security

# The **most secure** composite door on the market

## Lock options

#### The Largest Deadbolt in the UK!

On lever handle doors we fit our Avantis Secured by Design lock. This has the industry's largest 25.4mm deadbolt for added security.

It also has built in compression and dampeners to give the smoothest operation on the market.

#### Automatic AV2 Mech Lock

The automatic AV2 mechanical lock operates as a slam secure lock as soon as the door is closed.

AV2 B allows home owners to unlock the door from a distance using a remote control device. (Only available with a lever/lever handle)

#### Automatic AV3 Mech Lock

The new autoLock AV3 automatic multi-point locking system has a magnetic trigger in the frame. Two self-locking sturdy hooks provide security and two sealing elements ensure correct closure.

A daytime release function is integrated as standard with easy one-handed operation or motorised release.

#### **Lock Positioning**



#### Standard Slam Shut Auto lock

The Slam Shut lock is an automatic multi-point locking system. It features two

self-locking hooks to provide additional security and two sealing elements ensure correct closure.



#### Heritage Slam Shut Lock

The aesthetics of a traditional rim latch, but incorporates the latest high security slam shut technology.

The lock automatically engages as the door closes.



#### Key Operated Multi-Point Lock

Customers who do not want handles can upgrade to our key operated multi-point lock.

#### Supreme Security Accreditations







solidor.co.uk







14



A Solidor fitted with a **3 Star Security** Ultion cylinder and **2 Star Security** LockLock handle qualifies for our **£5,000 Homeowner Guarantee**.



\*LockLock is not a requirement for Secure by Design

## Offering you *real* peace of mind

ALSO, EVERY SOLIDOR IS FITTED WITH ULTION AS STANDARD THAT MEANS IF AN INTRUDER BREAKS INTO YOUR HOME AS A RESULT OF SNAPPING ULTION, ULTION WILL PAY YOU €1000

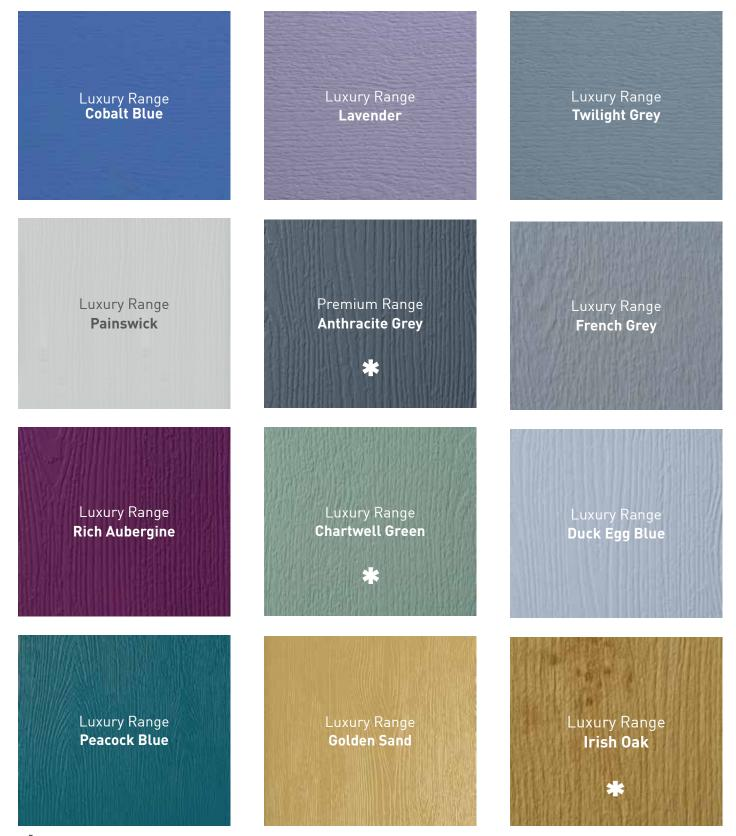




# A Colourful Entrance

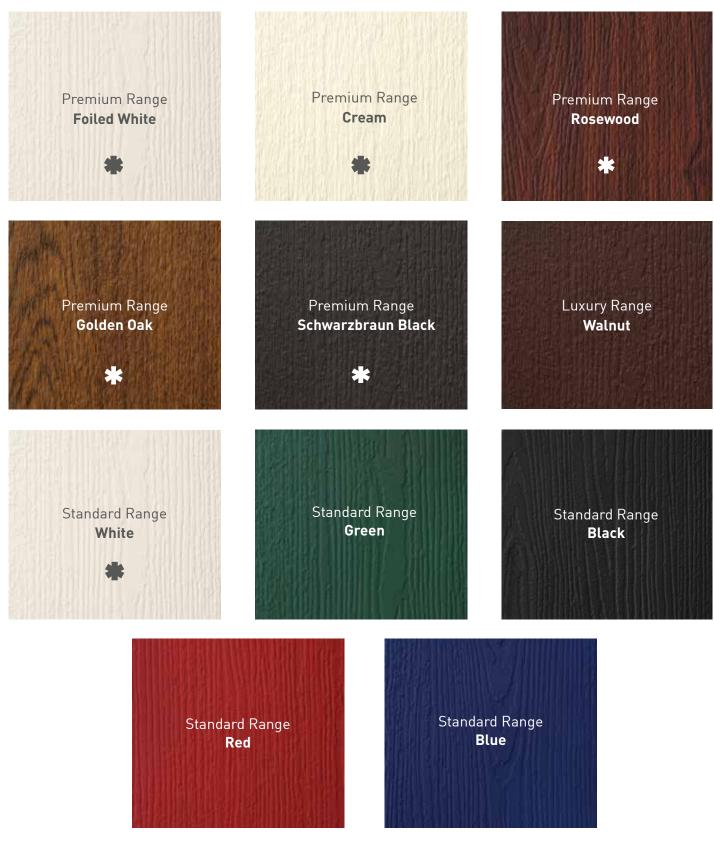
We offer the **largest** range of colours from stock in the UK.

Choose from **23 colours** inside and/or outside for the door with **18 frame** colour options.



\* Available as a door and/or a frame option

\*Due to the limitations of the lithographic printing process, colour samples may not be an exact match to actual doors.




#### RAL Colour Match for Solidor Door Skins

White Skins - RAL 9016 Black - RAL 9005 Anthracite Grey - RAL 7016 Cream - RAL 9001 Rosewood - Foiled Material Cobalt Blue - Pantone 7683 Blue Skins - RAL 5011GreenFrench Grey - RAL 7001PainsRich Aubergine - RAL 4007IrishFoiled White - RAL 9010GoldaTwilight Grey - Pantone 7544LaverChartwell Green RAL 6021 (not a perfect match)

Green Skins - RAL 6009 Painswick - RAL 7038 Irish Oak - Foiled Material Golden Oak - Foiled Material Lavender - Pantone 5285 Red Skins - RAL 3011 Schwarzbraun - RAL 8022 Walnut - Foiled Material Peacock Blue - BS381C103 Golden Sand - RAL 1002

Duck Egg Blue BRITISH STANDARD RANGE 4800/5252 REF 20-C-33

Please note that all RAL colours are LAB matched and a slight difference in colour can occur. If you are matching paint to one of our doors it is advised that you ask for a colour swatch.



# THE Italia Collection

The Italia collection from Solidor is a new generation of truly contemporary designs which will add a touch of style to your home. Carefully designed and crafted from the finest materials, every door in the Italia collection has a definite style inspired by the Italian passion for design.

Each door is handmade in Staffordshire, ensuring the finished product is of an outstanding quality and made as individual as can be. Choose from a range of glass styles and door furniture which have been carefully chosen with the latest fashion and designs in mind. All of the doors in the Italia Collection are also available with Warwick Glass - hand made so no two pieces are ever the same.

### Trieste

Trieste in Peacock Blue with lever / lever and key only security locking option



All Italia doors are available with or without grooves



Colour - Anthracite Grey Glass - Park Lane



Colour - Green Glass -Dorchester

 Red
 Green
 Blue
 Black
 White
 Duck Egg Blue
 Walnut
 Irish Oak
 Rich Aubergine
 Chartwell Green
 Cobalt Blue
 Twilight Green

 French Grey
 Foiled White
 Anthracite Grey
 Golden Oak
 Schwarzbraun
 Rosewood
 Cream
 Peacock Blue
 Golden Sand
 Painswick
 Lavender







See the full range of glass options from page 55

Rimini

Rimini in Irish Oak, with ES3 1800 door handle, Satin glass and key only security locking option Bar handles will be at least 110mm from the edge of the door slab



#### Messina Brescia



Colour - Rosewood Handle - ES3 400mm



Colour -French Grey Handle - ES3 1800mm

Ancona

#### Ancona Solid



Colour - Cream Handle - EK53 Glass - CFT 18.1



Colour - Golden Oak Handle - ES3 1800mm

See the full range of glass options from page 55

#### Parma

Parma in Schwarzbraun, with ES3 1800 door handle, Potomac glass and key only security locking option



### Sorrento Biella





Colour - Cream Handle - ES3 400mm

Colour -Foiled White Handle - Lever/Lever

Venice

Garda



Colour - Peacock Blue Handle - ES3 1800mm

Colour -Painswick Handle - ES24





### Modena Genoa



Colour - Anthracite Grey Handle - ES24



Colour - Golden Oak Handle - ES3 400mm

Siena

Pisa



Colour - Walnut Handle - ES23 Glass - Abstract

Colour - Chartwell Green Handle - ES23 Glass - Abstract

#### Bologna

Bologna in Painswick with Bullseye glass, ES 24 door handle and key only security locking option





Colour - Golden Sand Handle - ES21

#### Roma Monza



Colour - Painswick Handle - ES21

## Verona Naples



Colour - Duck Egg Blue Handle - ES3 1800mm



Colour - Schwarzbraun Handle - Lever/Lever

See the full range of glass options from page 55



Palermo in Luxury Walnut with ES3 1800 door handle





Colour -Chartwell Green Handle - Lever/Lever

### Turin Monza




Colour - Painswick Handle - ES21





#### Italia Accessories

Designer handle range for our key only operated and slam shut auto locks

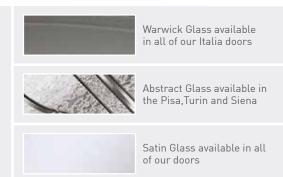


Bar handles will be at least 110mm from the edge of the door slab.

#### Pilkington Texture Glass Warwick<sup>™</sup>

This design is unique amongst our patterns because it is produced using a different manufacturing method. Pilkington Texture Glass Warwick™ is a random pattern that is added along the central portion of the pane and this has implications when cutting the glass down into finished sizes. It is possible, if a pane is small enough, it could be cut with no evidence of the pattern at all.

None of the Pilkington patterns are designed to have an orientation (an up side) but care needs to be taken with adjacent panes that the pattern direction is maintained. There is a linear nature to Pilkington Texture Glass Warwick™ and so householders should be aware that there could be aesthetic implications when choosing this design. Also, for the glass supplier the result may be that this pattern is less accommodating when cutting and may result in a greater proportion of selvedge from the original glass plate.



This information is intended for illustration purposes only and may be subject to change for reasons beyond our control. As a consequence this brochure should be used for guidance only.

# THE Traditional Collection

The Traditional collection from Solidor, brings classic designs into the modern era. Each door design is suited to both traditional and modern properties alike, and will add a touch of elegance to every home.

## Stirling



Colour - Lavender Glass - Satin Handle - Lever/Lever



Colour - Twilight Grey Glass - Caledonian Rose Handle - Lever/Lever



Colour - Blue Glass - Oceanic Handle - Lever/Lever



#### London



Colour - French Grey Glass - Park Lane

### Berkeley



Colour - Peacock Blue Glass - Caledonian Rose



Colour - Golden Oak Glass - Dorchester



Colour - Red Glass - Matrix



Colour - Golden Oak Glass - Caledonian Rose



Colour - Duck Egg Blue Glass - Dorchester

See the full range of glass options from page 55

#### solidor.co.uk

## Edinburgh



Colour - Golden Sand Glass - Park Lane



Colour - Peacock Blue Glass - Satin



Colour - Cream

#### Alnwick



Colour - Anthracite Grey Glass - Satin



Colour - Chartwell Green Glass - Modena



Colour - Schwarzbraun Glass - Park Lane



#### Conway



Colour - Foiled White Glass - Caledonian Rose

## Nottingham



Colour - Cobalt Blue Glass - Elegance



Colour - Rosewood



Colour - Red Glass - Quad Black







Colour - Schwarzbraun Glass - CTB19.2

 Red
 Green
 Blue
 Black
 White
 Duck Egg Blue
 Walnut
 Irrish Oak
 Rich Aubergine
 Chartwell Green
 Cobalt Blue
 Twilight Grey

 French Grey
 Foiled White
 Anthracite Grey
 Golden Oak
 Schwarzbraun
 Rosewood
 Cream
 Peacock Blue
 Golden Sand
 Painswick
 Lavender

#### Harlech



Colour - Black Glass - Black Diamond



Colour - Peacock Blue Glass - Jewel



Colour - Walnut Glass - CTB 17.2

#### Tenby



Colour - Painswick Glass - Quad Grey



Colour - Rich Aubergine Glass - Reflections



Colour - Duck Egg Blue Glass - Caledonian Rose

See the full range of glass options from page 55

## Ludlow



Colour - Painswick Glass - London Etch Border





Colour - Peacock Blue Glass - Dorchester

See the full range of glass options from page 55

**Traditional Collection** 





Colour - Cobalt Blue Glass - Fairmount



Colour - French Grey Glass - Paramount



#### Beeston



Colour - Duck Egg Blue Glass - Satin

#### Stafford



Colour - Rosewood Glass - Integrated Blind \*White Blind with clear glass only



Colour - Black Glass - Elegance



Colour - French Grey Glass - Royale



Colour - Foiled White Glass - Elegance



Colour - Rich Aubergine Glass - Clarity (Gold Only)



# Windsor





Colour - Anthracite Grey

# Thornbury



Colour -Schwarzbraun



See the full range of glass options from page 55

# The Flint Range



Flint Solid Colour - Duck Egg Blue



Flint 1 Colour - Anthracite Grey Glass - Bullseye



Flint 2 Colour - Golden Sand Glass - CTB 18.1



Flint 3 Colour - Chartwell Green Glass - Trio Square Green



Flint 4 Colour - Golden Oak Glass - Diamond Lead



Flint 5 Colour - Painswick Glass - Modena

See the full range of glass options from page 55

#### solidor.co.uk



Flint Beeston Colour - Red Glass - Brilliante



Flint Square Colour - Rich Aubergine Glass - Bullseye



Red	Green	Blue	Black	White	Duck Egg Blue	Walnut	Irish Oak	Rich Aubergine	Chartwell Green	Cobalt Blue	Twilight Grey
French Grey	Foiled White	Anthracite Grey	Golden Oak	Schwarzbraun	Rosewood	Cream	Peacock Blue	Golden Sand	Painswick	Lavender	

# IDEA

Use wall spaces to display an alternative classic letterbox, in a style to complement your door.

TIP: Make a statement and frame the doorway with a walled path for a truly grand entrance!

# Classic British design

× II

0

8

# Ludlow

With a truly natural looking woodgrain effect, our classic British door designs are *timeless*.

# Achieve an authentic Victorian look with the Ludlow, fast becoming Britain's most popular door.

With simple clean lines, the Ludlow has the power to create either a modern or a traditional entrance for your home. Available as a solid door for added privacy, or with two glazed panels, the Ludlow combines classic Victorian design with modern materials. Either option will create a polished and sophisticated entry.

## ▼Lighten it up

Open up your front entry with glazed panels on both sides of your door. They will flood your hallway with light, make your entry seem larger, and enhance your home's architectural style.



## All in the detail

Our elegantly shaped handles and accessories in sleek chrome suit this Ludlow perfectly. Visit www.solidor.co.uk/accessories to view our range of hardware



## ▲ Back to basics

Keep it simple by adding ornate planters either side of the door or a hard wearing welcome mat - enough to complete the subtle look in smaller spaces.

# Which Colour?

Choose Schwarzbraun with stained glass and traditional door furniture to retain the door's original Victorian charm, or give it a contemporary edge by opting for French Grey with polished chrome accessories.

Choose your colour from our new and updated range on page 18  $\rightarrow \rightarrow$ 

0808 163 6232

Schwarzbraun

# French Doors

All of our designs, in all of our colours are available in a French Door option, with a range of handle options, encompassing a high security, adjustable, multipoint locking system.







Available as inward or outward opening doors. Because our French door range is so vast, please contact us for the minimum and maximum sizes before you order your set.

NOTE: Available with UPVC and aluminium threshold on inward opening sets, and UPVC only on outward opening sets.





Flush, integrated two way lever, which throws the shootbolts and removes the need for a lever handle and cylinder to give the option to use our Italia Collection handles on both leaves, alternatively, go for lever operated!

Standard option is both doors to be lever handle operated.

# Stable Doors

The majority of our standard and many of the italia Collection door styles are available as open in (only) stable doors. Available in any colour on any side. (contact us for more details)

enjoyEngland.com

SELF CATERING

AWARD



All of our stable doors come with a high security, fully adjustable multi-point locking system. They are also keyed alike, benefit from an internal thumb turn cylinder on the top and bottom half and have a latching security bolt as standard.













# Side Panels

**Complement your property with a full range of matching full height and half side panels.** (contact us for details on the full range of side panels available)

0



Half Moulded



Half Flat Grain



Quarter Moulded



Milano Side Panel



Milano











Brescia

Ludlow

Harlech

Nottingham

# Furniture & Accessories

A selection of beautiful accessories and high security locks to perfectly compliment your choice of door. Whether contemporary or traditional you will find an accessory to really make your door stand out.

# Doctor Premium 7" Doctor Image: Chrome Image: Chrome</

Not available on Tenby 4, Conway Pony Tail Stainless Steel Lion 3, Ludlow, Edinburgh, Harlech or Nottingham Steel Chrome Chrome Gold Gold Black Chrome Brushed White Black Chrome White Black Black Brushed Ali

# Viewer



# Letterplates



Urn

Available with or without spyhole

Chrome

Brushed

White

Black

Black Chrome

Antique Black

Gold

# The Architectural Range

## Knocker

Lever / Lever inline handle





# The Classical Range

Bullring Knocker

## Lever / Lever inline handle





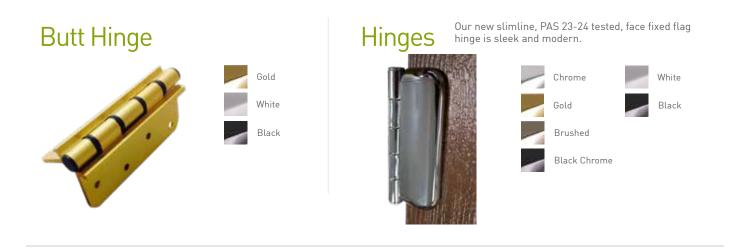


## Pull Knob

# Letterplate (opens inwards)



#### 0808 163 6232



# Handles

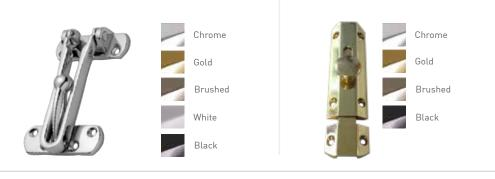
A large range of premium quality handles to complement our doors. Available with a choice of a standard lever or one of the three exclusive options across the whole range of finishes.



# Extra Security

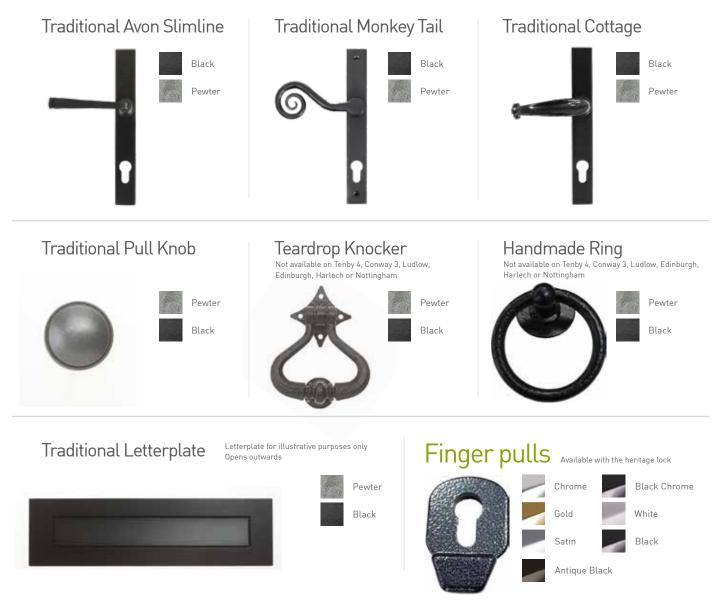
Security Door Guard

## Stable Door Latch Suited where possible



# Ironmongery

We have a range of stunning traditional knockers and handles that add a real touch of class.



# **Finishing Options**

# **OUTER FRAME OPTIONS**

Which frame would you like? Choose from Kömmerling Chamfered C70 or Sculptured 070 outer frame.



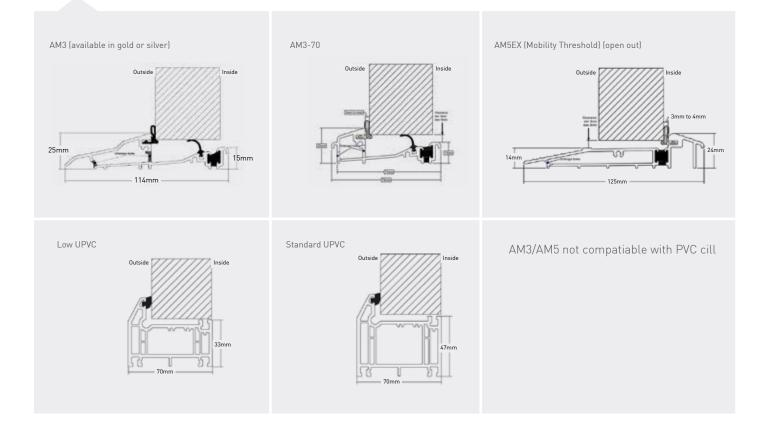
## **EDGE BANDING COLOURS**

White as standard, brown on Rosewood / Walnut, Anthracite Grey on Schwarzbraun, Black, and Anthracite Grey when coloured both sides, caramel on Golden Oak and Irish Oak when coloured both sides. For all other dual colour combination white edge band is use.



# Thresholds


To allow for every circumstance we offer the largest range of door thresholds. The AM3 and AM5EX aluminium threshold are both Part 'M' compliant within the latest Building Regulations for easy access.



# **Amazing Glazing**

1

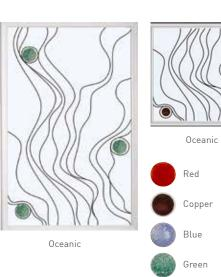
A fine selection of beautiful glass to perfectly complement your choice of door. Whether modern or traditional you will find a glass style to really make your door stand out.



Jo Downs is one of the world's most respected fused glass designers. Working from her Cornwall studio, Jo's work draws inspiration from the beautiful coastal landscape while her advanced fusion techniques allow for the creation of abstract designs of great individuality and depth.

\*Please be aware that each piece is individually hand crafted and therefore no two pieces are the same.








The stunning Cornish landscape that inspires Jo's work



Using carefully selected materials, the glass tiles are laid out and then baked in a kiln, producing really eye catching results.



Vogue





Kynance

Penberth

Cadgwith



Hand crafted, each piece of glass is unique, turning the door to your home into a stunning work of art.





Fairmont

Paramount

Wiltern

# Traditional Range Backing glass required





Trio Square Blue

Trio Square Butterscotch



Green







Trio Square Sea Green





Diamond Black & White

Diamond Butterscotch



Diamond Red



Black









Red



CSB 5.1FT



CGB-F Cassette only not internal glass



CTL 6.1



Open Blind Clear glass only



Closed Blind



**CGB-F** Clear bevels available





Star Clear



CTB 18.1

Star Black

# Decorative Glass Backing glass not optional.





Modena End result dependent on door style







Caledonian Rose Handed



Dorchester



Etched Squares





London Etch Border





Park Lane

Bespoke

Abstract



Brilliante

Victorian

Clarity - GOLD

Backing glass required











Prairie



Reflections



Royale




CFT 2.1



CTB 17.2











Potomac



# Traditional Range Matrix

	Gaunont	Jo Downs -Kynance,Cagwith,Penbirth	Vogue	Oceanic	Fairmont	Paramount	Wiltern	Tate	Victorian	CRL 2.1	CRL 2.3	CTB 18.1	Trio Square Sea Green/Green	London Etch	Clear/Black Star	Dorchester	Zinc Art Star	Trio Square ButterScotch	Caladonian Rose	Park Lane Bespoke	Modena	Potomac	Reflections	Trio Squ Red	Trio Squ Grey	Trio Squ Blue	Trio Squ Black	Simplicity	Royale
London																٢			~	۲									
Alnwick																				<	<								
Edinburgh																				~									
Berkeley																~	~		~		~		~					~	
Conway 1										~						~	~		>			٨	~	~	~	~	~	>	~
Conway 3											~					~	~		>				~	~	~	~	~	~	~
Ludlow	~	~	~	~	~	~	~	~	~					~		~	~		>	٨	٨	~	~	~	~	~	~	~	
Nottingham	~	~	~	~	~	~	~	~									~		~	~		~	~	~	~	~	~	~	
Harlech	~	~	~	~	~	~	~	~									~		~	~		~	~	~	~	~	~	~	
Tenby 2																~	>		>		~		~					>	
Tenby 4																>	>		>		~		~					>	
Beeston	>		>	>	>	>	>	>					>	>				>		>	>		>					>	
Flint 1													~	~	~			~											
Flint 2												~																	
Flint 3													~		~														
Flint 4		~	~	~	~	~	~	~	~											~		~	~	~	~	~	~	~	
Flint 5																				~	~	~	~						
Flint Squ													~	~	~														
Stafford													~				~	~		~	~		~					~	~
Stirling				~					~					~		~			~	~									

	Quad Red	Quad Grey	Quad Blue	Quad Black	Prairie	Jewel	Elegance	Diamond Red	Diamond Butterscotch	Diamond B&W	Diamond Black	CTB 19.1/19.2	CTL 31.2B	CSB 5.1 FT	CTB12.3 Clear	CTB 17.1/17.2	CTL 6.1	CTB12.3 BG	Clarity - Gold Only	CFT 2.1/2	Brilliante	Abstract	Bullseye	Matrix	Linear	Etch Square
London																										
Alnwick																										
Edinburgh																										
Berkeley	~	٢	٢	٢	٢		٢																			
Conway 1					~		~							~			~		~			>				
Conway 3	~	~	~	~	~		~	~	~	~	~				~			~				~				
Ludlow	>	~	~	~	~	>	~	~	~	~	~	~	~			~			~	~	~	>		~	~	~
Nottingham	>	~	~	~	~	•	~	~	•	~	~	~	~			~			~		•	•				
Harlech	~	~	~	~	~	~	~	~	~	~	~	~	~			~			~		~	~				
Tenby 2	~	~	~	~	~																					
Tenby 4	~	~	~	~																						
Beeston						~	~	~	~		~										~	~				
Flint 1																							~			
Flint 2																										
Flint 3																							~			
Flint 4	~	~	~	~	~	~	~	~	~	~	~	~	~			~			~	~	~	~				
Flint 5																										
Flint Squ																							~			
Stafford	~	~	~	~		~	~	~	~	~	~								~		~	~				
Stirling																										

# Italia Range Matrix

	Gaumont	Wish Stick	Vogue	Oceanic	Fairmont	Paramount	Wiltern	Tate	Victorian	CRL 2.1	CRL 2.3	CTB 18.1	Trio Square Sea Green	CTB 19.2	СТВ 17.2	London Etch	Clear/Black Star	Dorchester	Zinc Art Star	Trio Square ButterScotch	Caladonian Rose	Park Lane	Modena	Potomac	Reflections	Trio Squ Red	Trio Squ Grey	Trio Squ Ble	Trio Squ Black	Simplicity
Amalfi																														
Brescia																														
Milano																								>						
Naples																														
Pisa																								~						
Roma																														
Sienna																								>						
Turin	~	~	~	~	~	~	~	~					~											>	~	~	>	~	>	~
Monza																						~	~	~	~					
Parma																								~						
Trieste																~		~			~	~								









Trio Square Green



Trio Square Red



**Trio Square** Sea Green



Potomac



Bullseye

	Royale	Quad Red	Quad Grey	Quad Blue	Quad Black	Prairie	Jewel	Elegance	Diamond Red	Diamond Butterscotch	Diamond B&W	Diamond Black	CTB 19.1	CTL 31.2B	CSB 5.1 FT	CTB12.3 Clear	CTB 17.1	CTL 6.1	CTB12.3 BG	CTB12.1	Clarity - Gold Only	Brilliante	Abstract	Bullseye	Linear	CTF 2.2	Matrix
Amalfi																									~		~
Brescia																									~		~
Milano																											
Naples																								~			
Pisa																							v				
Roma																											
Sienna																							~				
Turin	~	~	~	~	~	~	~	~	~	~	~	~	~				v				>	~	~				
Monza																											
Parma																								~			
Trieste																											







Abstract











Reflections

Elegance

Prairie

Tie the vintage look together with wicker or ceramic hanging baskets.

## Selina Says

"Solidor gave me the realistic wood grain effect I was looking for, but they use modern materials for absolute piece of mind"

# tyle guru Selina Lake chooses Solidor.

# Beeston Stable

Vintage farmhouse or chic and contemporary, the style is as adjustable as the door itself.

Suited to both period and modern properties alike, the Beeston Stable Door allows you to bring the outside into your home.

### ▶ Bring the outside in

"They're a great option for a side or rear door" says Selina. "The two independently operating doors bring the outdoors inside, increase the flow of natural light, help with air circulation during the warm summer months, and all the while keep your children and pets safely contained."



# **Selina Says**

"It took a while for us to decide what colour to choose, but their design your own door application was fantastic, I'm so happy we went for Anthracite Grey."

Selina used our online door designer to create her dream door. Try it for yourself here:

http://doordesigner.solidor.co.uk/

# Make a feature

Selina decorated her door with a wreath (they aren't just for Christmas you know!) Keep your door looking fresh all year round by replacing the door wreath with the changing seasons.

All of our standard, and many of our Italia Collection, door styles can be converted into a stable door.

# Create a landing spot

Give your outdoor space or porch area a sense of comfort by placing a piece or two of weatherresistant furniture near the entry. A bistro set is an easy addition for any patio size, and a perfect spot to relax outdoors with a cup of coffee!



	Make a statement				hoose from ver (300 preside reformance and histories and an histories an histories and an histories an histories and an histories an histories and an histories and an histories and an histories an histories an histories an histories and an histories an histories and an histories and an histories an histories an histories an histories and an histories an histo
	dan dalam taman da pengin binang ang Daning dan pengin dinang dan pengin pengin pengin dan pengin pengin pengin pengin pengin pengin pengin pengin pengin pengin pengin pengin pengin pengin pengin pengin pengin pengin pe				
1	2	Peacock Blue	Golden Sand	A	
	Hered Solar Transform	Arey Der der			
			12		
				<b>1</b>	2 2 2

# To create your perfect Solidor go online www.doordesigner.solidor.co.uk



Edition 18



